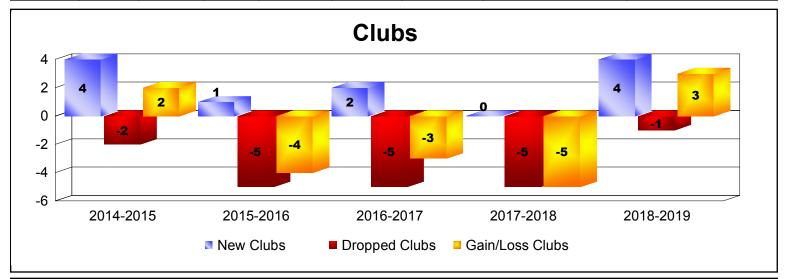
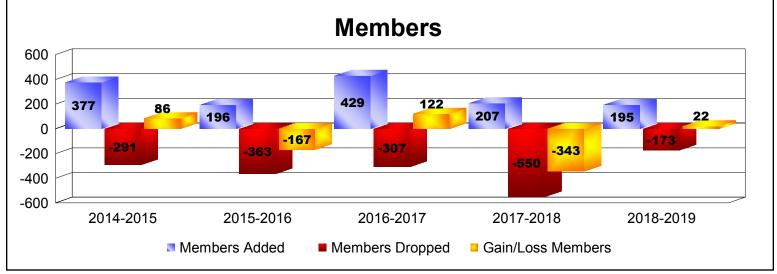
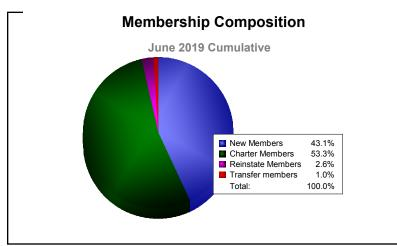
District F 2

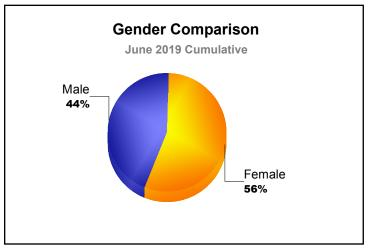
As of June 2019 Cumulative

Year	New Clubs	Dropped Clubs	Gain/ Loss Clubs	New Members	Charter Members	Reinstate Members	Transfer Members	Total Member Added	Total Members Dropped	Gain/ Loss Members
2014-2015	4	-2	2	219	128	29	1	377	-291	86
2015-2016	1	-5	-4	141	39	15	1	196	-363	-167
2016-2017	2	-5	-3	345	60	23	1	429	-307	122
2017-2018	0	-5	-5	149	14	44	0	207	-550	-343
2018-2019	4	-1	3	84	104	5	2	195	-173	22
Average	2	-4	-1	188	69	23	1	281	-337	-56









MBR0065 Page 1 of 1 10/3/2019 3:11:45PM